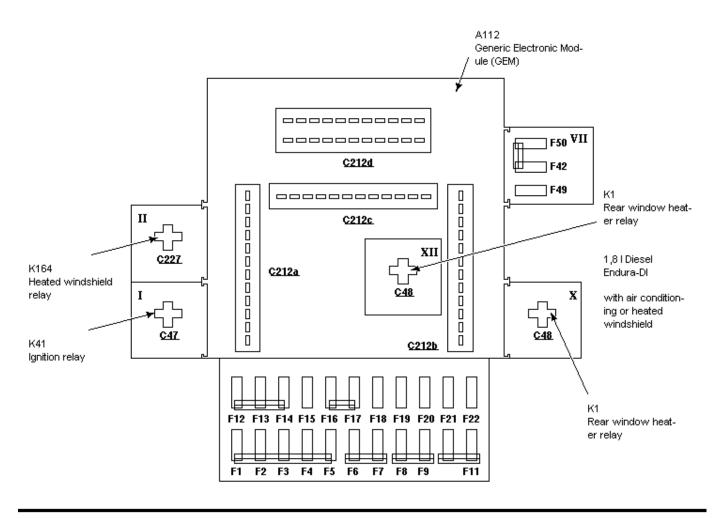
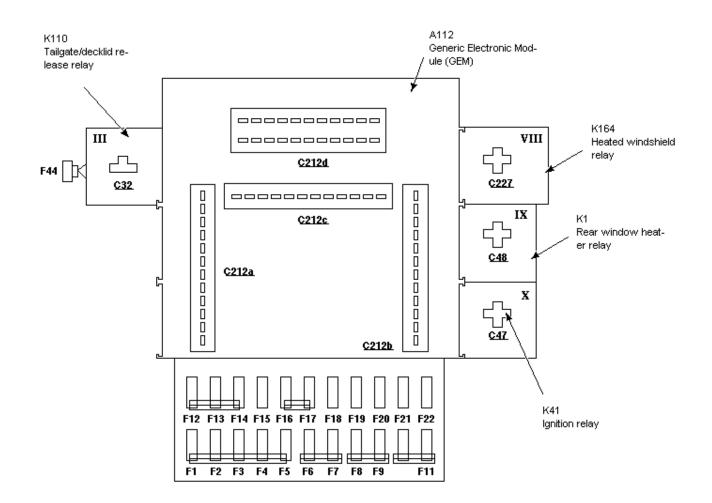
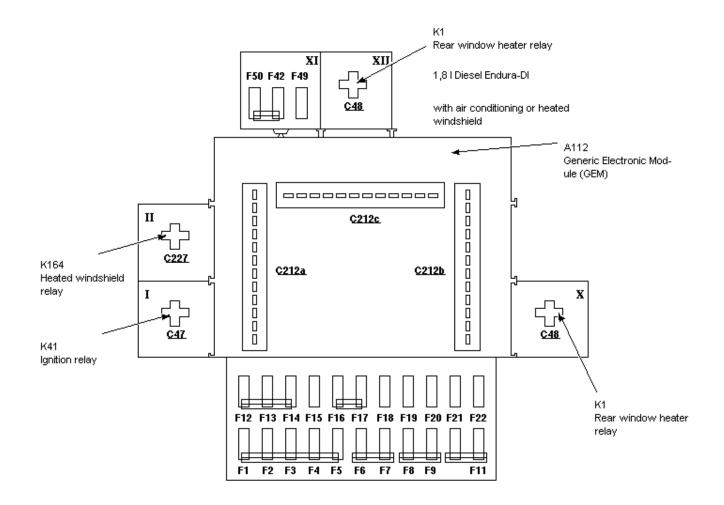
700-01-00-001, Fuse and Relay Information, Central Junction Box (CJB), RHD with remote control central locking, before 02/2001



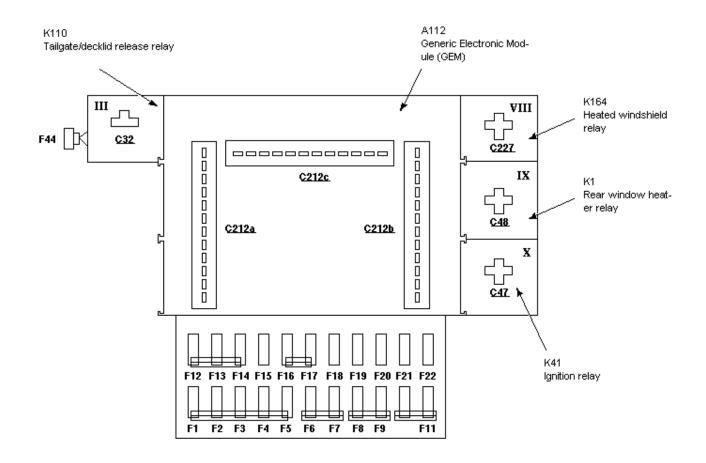
700-01-00-002, Fuse and Relay Information, Central Junction Box (CJB), RHD with remote control central locking, as of 02/2001



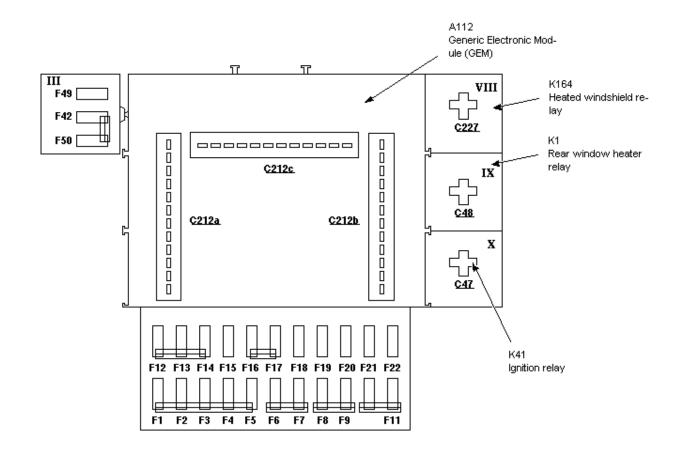
700-01-00-003, Fuse and Relay Information, Central Junction Box (CJB), RHD without remote control central locking, before 02/2001



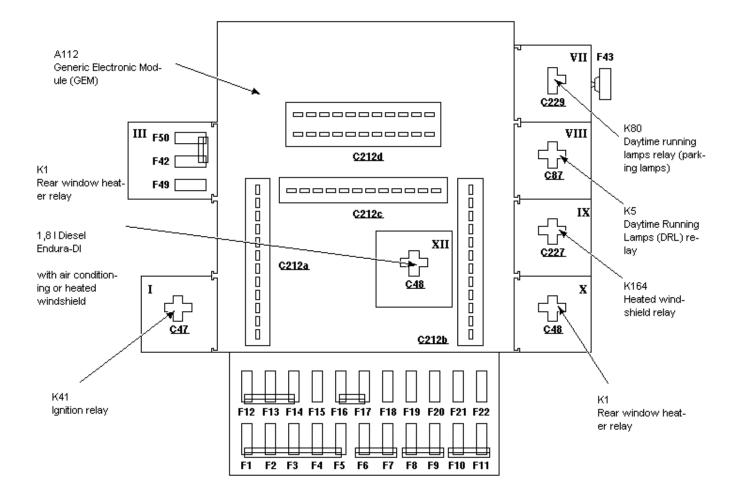
700-01-00-004, Fuse and Relay Information, Central Junction Box (CJB), RHD without remote control central locking, as of 02/2001



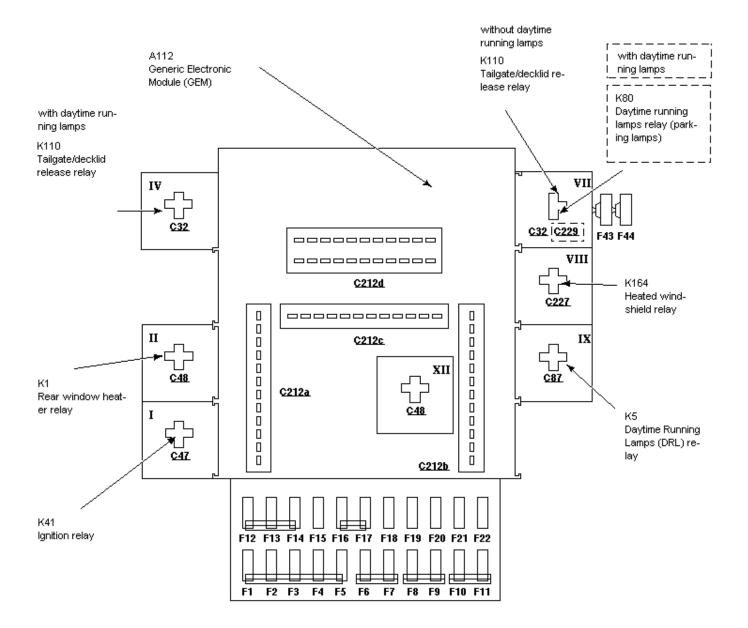
700-01-00-005, Fuse and Relay Information, Central Junction Box (CJB), RHD refrigerated van

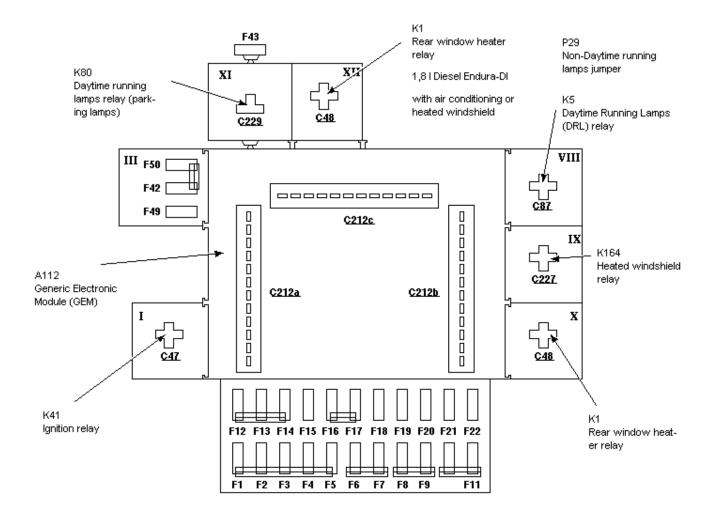


700-01-00-006, Fuse and Relay Information, Central Junction Box (CJB), LHD with remote control central locking, before 02/2001

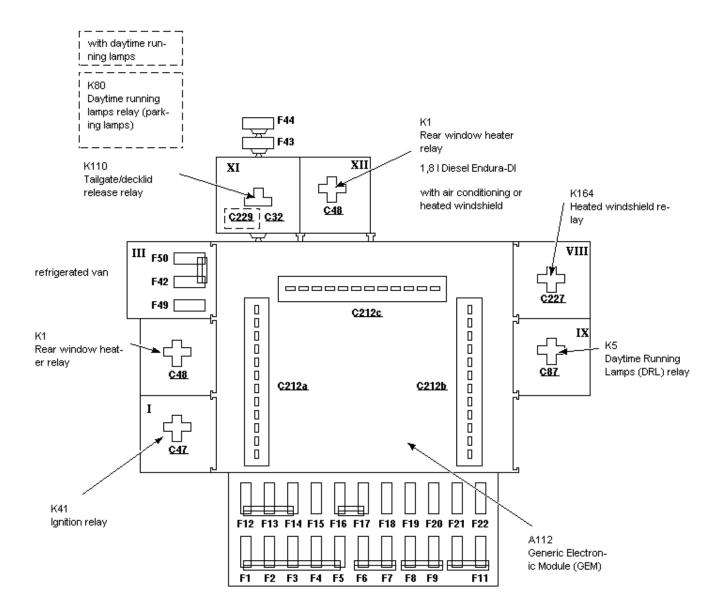


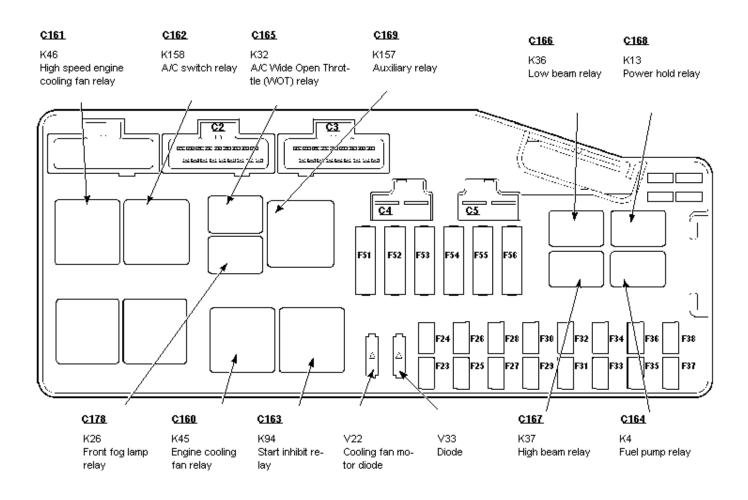
700-01-00-007, Fuse and Relay Information, Central Junction Box (CJB), LHD with remote control central locking, as of 02/2001



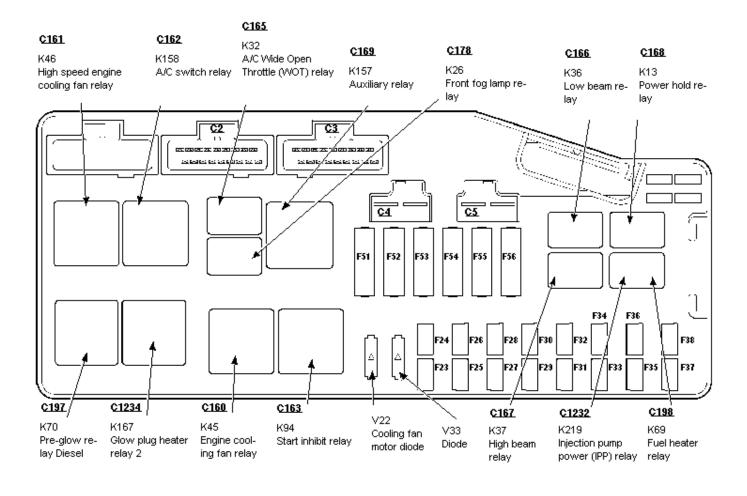


700-01-00-009, Fuse and Relay Information, Central Junction Box (CJB), LHD without remote control central locking, as of 02/2001





700-01-00-011, Fuse and Relay Information, Diesel engines Battery Junction Box (BJB)



700-01-00-012, Fuse and Relay Information, Central Junction Box (CJB)

		]	Fas	ie 14	mbe	r							_
			1	2	з	4	5	6	7	8	9	10	1
Group	Description		15A	7.59	109	209	15A	7.59	7.5A	15A	254	15A	306
206-09A-00	Anth-Lock Control												
211-00-00	Steering System - General Information												
303-03-00	Englie Cooling												Γ
303-04A-00	FielCharging and Controls - 1,3   Endira-E												Γ
303-0 <b>4</b> B-00	FielCharging and Controls - ZETBC-SE engines												Γ
303-04D-00	Fiel Charging and Controls - 1,8 i Diesei Endura-DE												Γ
303-04E-00	FielCharging and Controls - 1,8 i Diesei Endura-Di												Γ
303-06-00	Starting System												Γ
303-07A-00	Engline Ignitton - 1,3 i Endura-E												Γ
303-07B-00	Eighe Igilton - ZETEC-SE eighes												Γ
303-07D-00	Glow Plug System - 1,8 i Diesel Eudura-DE												Γ
303-07E-00	Glow Ping System - 1,8 i Diesel Endura-Di												F
303-14A-00	Electronic Engline Controls - 1,3   Endura-E												F
303-14B-00	Electronic Engline Controls - ZETEC-SE englines												F
303- <b>14</b> D-00	Electronic Engline Controls - 1,8 i Diesei Endura-DE												
303-14E-00	Electronic Engline Controls - 1,8 i Diesei Endura-Di												
412-02-00	Heating and Ventilation			٠				•					Γ
412-03A-00	Air Couditioning			٠				•					Γ
412-03B-00	AvxillaryClimate Control			٠				•					Γ
413-00-00	Instrument Cluster and Panel IIIum Ination							•	•		٠		•
413-01-00	InstrumentClaster			٠				•					
413-06-00	Hon						•						Γ
413-07-00	Clock			٠									Γ
413-13-00	Parking Ald												Γ
414-00-00	Charging System - General Information												Γ
415-01-00	Audio Usit							٠					Γ
415-03-00	Speakers												Γ
	•		1	2	3	4	5	6	7	8	9	10	1
			15A	7.5A	109	209	154	7.59	7.54	154	254	154	306

700-01-00-013, Fuse and Relay Information, Central Junction Box (CJB)

Free	r i Mêre	'															
12	13	14	15	16	17	18	19	20	21	22	41	42	43	44	50		
209	15A	109	7.5A	308	15A	159	7.59	209	159	109			109	15A		âre	roep-
	•															201	06-09A
																21	11-00-0
																30	03-03-0
						•										30	03-04A
						•										30	03-04B
	٠															30	03-04D
																30	03-04E
																30	03-06-0
						٠										30	03-07A
						٠										30	03-07B
	•															30	03-07D
	•															30	03-07E
						•										30	03-14A
	•					•										30	03- <b>14</b> B
	٠					٠										30	03-14D
	٠					٠										30	03- <b>14E</b>
	٠			•												41:	12-02-0
	٠			٠												413	12-03A
	٠											٠				412	12-03B
																41	13-00-0
	٠						٠	٠								41	13-01-0
																41	13-06-0
							•									41	13-07-0
	٠															41	13-13-(
	٠															414	14-00-0
							•			٠						41	15-01-0
																41	15-03-0
12	13	14	15	16	17	18	19	20	21	22	41	42	43	44	50		
209	15A	109	7.5A	304	154	154	7.54	209	154	109			109	159		1	

700-01-00-014, Fuse and Relay Information, Central Junction Box (CJB)

		Fu	e Nar	nber					_			
		1	2	з	4	5	6	7	8	9	10	11
Group	Description	15A	7.5A	109	209	15A	7.59	7.5A	15A	254	15A	306
417-01-00	Exterior Lighting			٠		•	٠	•	•	٠		
417-02-00	Interior Lighting	Γ	•						•	•		
417-04-00	Daytime Receiving Lamps	Γ					٠	•		•		
418-00-00	Module Communications Network	Τ										
419-01A-00	Arti-Tiert - Actue	Γ		٠					٠			
419-01B-00	Arth-Theft - Pass be		•									
419-07-00	Vehicle Route Guidance/Naulgation	Γ					٠					
419-08-00	Cellutar Phone	Γ					٠					
419-10-00	Multifunction Electronic Control Modules	Γ		٠					•			
501-09-00	Rear View Mirrors	Γ										
501-10-00	Seating	Γ									•	
501-11-00	Glass, Frames and Nechanisms	Γ			٠		٠					•
501-12-00	Instrument Panel and Console	•										
501-14A-00	Handles, Looks, Latches and Neckanisms								•			
501-14B-00	Veviess EntryCompriler Operated Locks	Γ							•			
501-16-00	Wilpers and Wasters											
501-17-00	RoofOpening Panel										•	
501-20A-00	Occupant Restraints - Actue											
501-20B-00	Occupant Restraints - Passile											
		Γ										
		Γ										
												Γ
		Τ										Γ
		Τ										[
		Τ										F
	1	1	2	3	4	5	6	7	8	9	10	11
		15A	7.59	109	204	154	<u> </u>	7.54	154	254	159	30

700-01-00-015, Fuse and Relay Information, Central Junction Box (CJB)

Fade	r new	r														1
12	13	14	15	16	17	18	19	20	21	22	41	42	43	44	50	
209	15A	109	7.59	308	15A	15A	7.5A	209	15A	109			109	15A		drosp
	٠				٠			٠								417-01-00
								٠								417-02-00
								٠					٠			417-04-00
										٠						418-00-00
																419-01А-00
						•										419-01B-00
	٠						٠			٠						419-07-00
							•			٠						419-08-00
٠						•										419-10-00
			•						٠							501-09-00
																501-10-00
	٠		•													501-11-00
																501-12-00
						•			٠					٠		501-14A-00
						٠										501-14B-00
٠						٠										501-16-00
																501-17-00
		٠														501-20A-00
		٠														501-20B-00
12	13	14	15	16	17	18	19	20	21	22	41	42	43	44	50	
209	154	109	7.54	308	15A	15A	7.5A	209	154	109			109	15A		

700-01-00-016, Fuse and Relay Information, Battery Junction Box (BJB)

		F	ise I	umbe	r							_
		23	24	25	26	27	28	29	30	31	32	33
Group	Description	109	308	109	308	109	34	109	159	**	209	34
206-09A-00	Anti-Lock Control		٠		٠		٠					
211-00-00	Steering System - General Information								•			Γ
303-03-00	Englie Cooling				٠				•			Γ
303-04A-00	FielCharging and Controls - 1,3   Endira-E								•			Γ
303-04B-00	FielCharging and Controls - ZETEC-SE engines								•	٠		Γ
303-04D-00	FielCharging and Controls - 1/8   Diesel Endira-DE											Γ
303-04E-00	FielCharging and Controls - 1,8 i Diesei Endura-Di								•	•		Γ
303-06-00	Starting System											
303-07A-00	Engline ignittion - 1,3 i Endura-E											
303-07B-00	Eighe Igillion - ZETEC-SE eighes									٠		Γ
303-07D-00	Glow Ping System - 1,8 i Diesei Endura-DE								•			Γ
303-07E-00	Glow Plug System - 1,8 i Diesei Eudura-Di								•			Γ
303-14A-00	Electronic Engline Controls - 1,3 i Endura-E								•	٠		•
303-14B-00	Electronic Engline Controls - ZETEC-SE englines								•	٠		•
303-14D-00	Electronic Engline Controls - 1,8 i Diesei Endura-DE								•			•
303-14E-00	Electronic Engline Controls - 1,8 i Diesei Endura-Di								٠	٠		•
412-02-00	Heating and Ventilation											Γ
412-03A-00	Air Coudition ing								•		٠	
412-03B-00	ArxiliaryClimate Control								•		•	Γ
413-00-00	instrument Cluster and Panel Illumination											
413-01-00	Englise Cooling   Englise Cooling   FreiCharging and Controls - 1,3   Endern-E   FreiCharging and Controls - 2ETEC-SE englises   FreiCharging and Controls - 1,8   Dissel Endern-DE   FreiCharging and Controls - 1,8   Dissel Endern-DE   FreiCharging and Controls - 1,8   Dissel Endern-DE   Englise gastem   Englise lightfon - 1,3   Endern-E   Englise lightfon - 2ETEC-SE englises   Glow Ping System - 1,8   Dissel Endern-DE   Glow Ping System - 1,8   Dissel Endern-DE   Electronic Englise Controls - 1,3   Endern-E   Electronic Englise Controls - 1,8   Dissel Endern-DE   Air Conditioning   AixillaryClimate Cont								٠			
413-06-00	Hon											
413-07-00	Clook	I I I I I I I I I I I I I I I I I I I I I I I I I I I I I I I I I I I I I I I I I I I I I I I I I I I I I I I I I I I I I I I I I I I I I I I I I I I I I I I I I I I I I I I I I I I I I I I I I I I I I I I I I I I I I I I I I I I I I I I										
413-13-00	Parking Ald											
414-00-00	Charging System - General Information											
415-01-00	Audio Uelt											
415-03-00	Speakers											
				25	26	27	28	29	30	31	32	33
	≈ ≈ 10A: allothers	109	309	109	309	109	39	109	158	**	209	39

30A: 1,81Diesel Endura-DI

700-01-00-017, Fuse and Relay Information, Battery Junction Box (BJB)

Fis	евчп	nber													
34	35	36	37	38	51	52	53	54	55	56	57	100 ×	101 ×	102 ×	
308		109 159	39	308	60A	409	60A	60A	60 <b>0</b>	60 <b>0</b>	60A	209	7.59	209	Сгочр
															206-09A-0
											٠				211-00-00
					٠	٠									303-03-00
															303-04A-0
															303-04B-0
		٠													303-04D-0
															303-04E-0
					•										303-06-00
															303-07A-0
															303-078-0
					•										303-07D-0
					٠										303-07E-0
		٠													303- <b>14</b> A-0
٠		•			•										303-14B-0
٠															303-14D-0
				٠				٠							303-14E-0
															412-02-00
					•										412-03A-0
					•	٠									412-03B-0
									٠						413-00-00
															413-01-00
															413-06-00
															413-07-00
															413-13-00
															414-00-00
															415-01-00
															415-03-00
34	35	36	37	38	51	52	53	54	55	56	57	100 ×	101 ×	102 ×	
308		109 159	34	308	60A	409	60A	60A	60A	60A	60A	209	7.59	209	* Auxiliarythses

<sup>700-01-00-018,</sup> Fuse and Relay Information, Battery Junction Box (BJB)

		Fise sumber     23   24   25   26   27   28   29   30   31   32   33     10a   30a   10a   30a   10a   3a   10a   15a   ★ ≠ 20a   3a												
		23	24	<b>├</b>					+			33		
Group	Description	109	309	109	309	109	34	109	15A	* *	209	30		
117-01-00	Ederior Lighting	•		٠		٠		٠			٠			
117-02-00	Interior Lighting													
117-04-00	Daytime Running Lamps	•		•		•		•						
119-07-00	Vehicle Route Guidance/Nauigation													
119-08-00	Cellular Phone													
118-00-00	Module Communications Network													
119-01A-00	Arti-Tieft-Actue													
119-01B-00	Arth-Tieft- Passile								•					
119-10-00	Multituetton Electronic Control Modules													
01-09-00	Rear View Mirrors													
601-10-00	Seating													
01-11-00	Glass, Frames and Mechanisms													
01-12-00	Instrument Panel and Console													
i01-14A-00	Handles, Looks, Latches and Mechanisms													
01-14B-00	Reviess EntryComputer Operated Locks													
01-16-00	Wipers and Washers													
01-17-00	RoofOpening Panel													
01-20A-00	Occupant Restraints - Actue													
01-20B-00	Occupant Restraints - Passive													
	•	23	24	25	26	27	28	29	30	31	32	33		
		109	300	109	304	109	34	109	15A	* *	209	38		
				,	~ ~ 1	)A:	allotiers							
					20	0A:	1,2	5 I ZI	етво	-SE				

<sup>700-01-00-019,</sup> Fuse and Relay Information, Battery Junction Box (BJB)

Fus	евчп	nber													٦	
34	35	36	37	38	51	52	53	54	55	56	57 ×	100 ×	101 *	102 *	×	
308		109 159	39	309	608	409	60A	608	609	609	60A	209	7.59	209		
														٠		
											٠				Τ	
					٠	٠										
															Т	
		•													Т	
															Τ	
															Τ	
															Τ	_
					•										T	-
															$\uparrow$	-
															┢	-
					•										T	-
					•										T	_
		•													╈	-
٠		•			•										┢	-
٠												٠	٠		Τ	
				٠				•								_
															Τ	
					٠										Τ	
					٠	٠									Τ	_
									٠						Τ	
															T	-
															T	-
							$\vdash$								t	-
							$\vdash$	$\vdash$							╈	-
															Τ	-
34	35	36	37	38	51	52	53	54	55	56	57 ×	100 *	101 ×	107 ~	*	
309 309		50 100 150		309	51 604		55 609	54 608	55 608	50 609	57 ··	209	7.59	209		